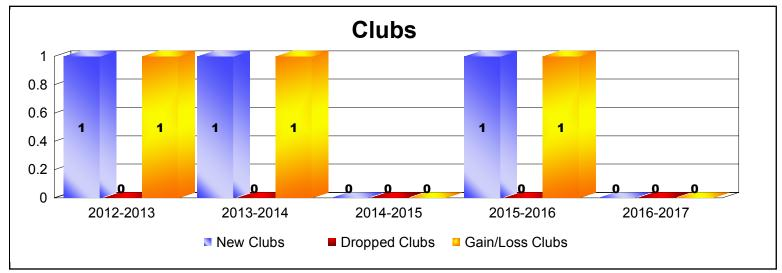
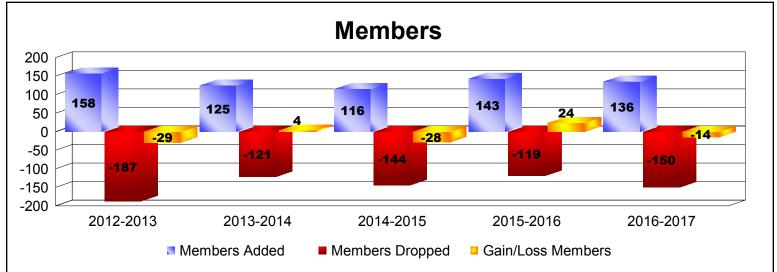
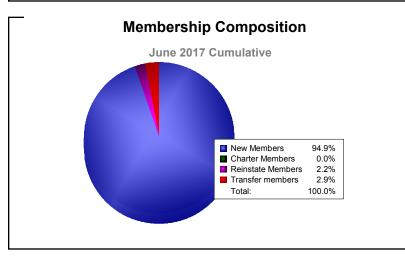
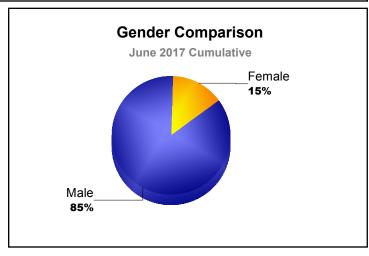
District 110BN As of June 2017 Cumulative

Year	New Clubs	Dropped Clubs	Gain/ Loss Clubs	New Members	Charter Members	Reinstate Members	Transfer Members	Total Member Added	Total Members Dropped	Gain/ Loss Members
2012-2013	1	0	1	132	20	1	5	158	-187	-29
2013-2014	1	0	1	98	22	4	1	125	-121	4
2014-2015	0	0	0	109	0	6	1	116	-144	-28
2015-2016	1	0	1	109	21	7	6	143	-119	24
2016-2017	0	0	0	129	0	3	4	136	-150	-14
Average	1	0	1	115	13	4	3	136	-144	-9









MBR0065 Page 1 of 1 7/21/2017 12:49:40PM